Summary Statement of Accounts 31st March 2020

INTRODUCTION

The purpose of this explanatory paper is to provide Council stakeholders with a guide to the full Statement of Accounts and to give clear answers to the following key questions:

- What did our services cost in the year?
- Where did the money come from?
- What are our assets and liabilities?

It is both a summary and an interpretation of the accounts, highlighting the key issues that have arisen during the financial year. The full set of accounts are available on the Council's website at:

https://www.merton.gov.uk/council-and-local-democracy/finance/statement-of-accounts

THE STATEMENT OF ACCOUNTS

The Statement of Accounts, which has been prepared in accordance with the Local Authority Code of Accounting Practice, is the source of information for this paper, which focuses on the following key areas:

Comprehensive Income and Expenditure Statement - Shows the net cost of Council services and the income received from fees and charges and specific grants from Central Government.

Balance Sheet - Shows the Council's assets and how they have been financed.

Pension Scheme (Defined Benefit Pension Scheme) - Shows member contributions to the scheme and the benefits paid from it, together with details of investment activity during the year. It excludes Pension Fund liabilities.

FINANCIAL HIGHLIGHTS 2019/20

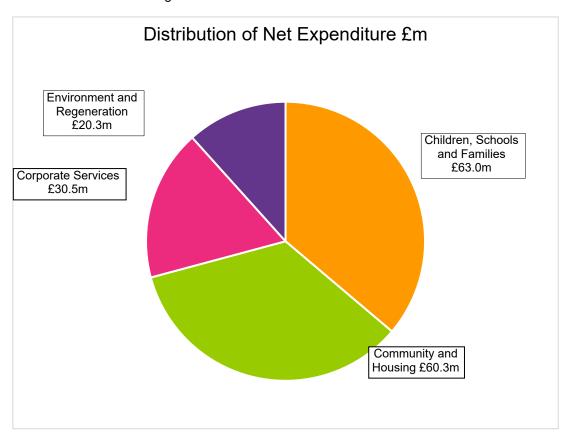
- Total net assets increased by £120.4m, comprising a £120.7m increase in unusable reserves and a £0.3m decrease in usable reserves. The £120.7m increase in unusable reserves was due to a £57.3m increase in capital reserves and Collection Fund adjustments, and an increase in the pensions reserve of £63.4m.
- Borrowing remained unchanged at £113m at 31/03/20.
- The Council had a net underspend of £8.7m against its budget in 2019/20, which has been added to earmarked revenue reserves.

REVENUE SPENDING

Merton's net cost of services was £174.1m, attributable to services as shown below:

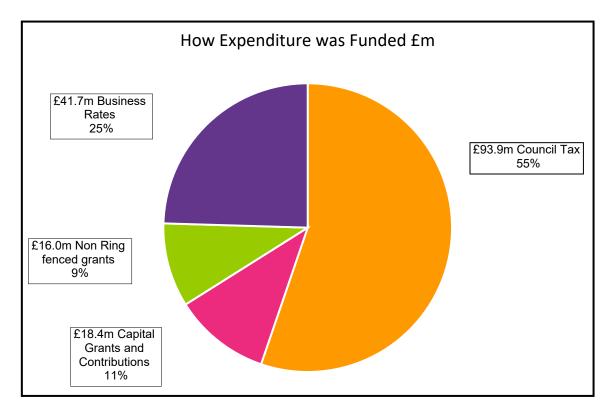
Service Areas	Gross Expenditure £m	Gross Income £m	Net Expenditure £m
Children, Schools and Families	241.0	-178.0	63.0
Community and Housing	85.6	-25.3	60.3
Corporate Services*	113.6	-83.1	30.5
Environment and Regeneration	62.1	-41.8	20.3
Public Health	10.5	-10.5	0.0
Net Cost of Services	512.8	-338.7	174.1

^{*} Includes Housing Benefits



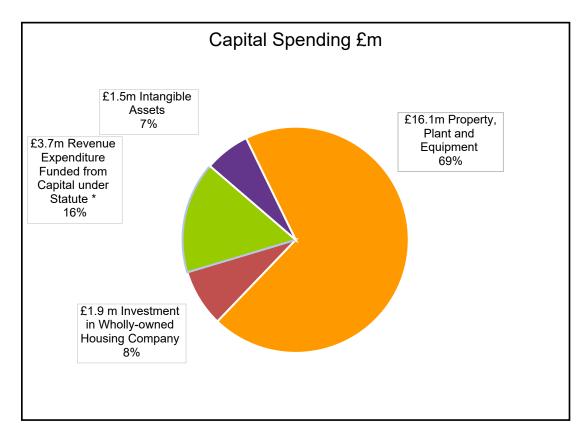
How was expenditure funded?

Other than income collected by departments from fees, charges and specific government grants, services are paid for from contributions from the business rates pool, council tax and special grants for specific purposes. The following chart shows the actual funding of the net cost of services from local taxation and non-specific grant income:



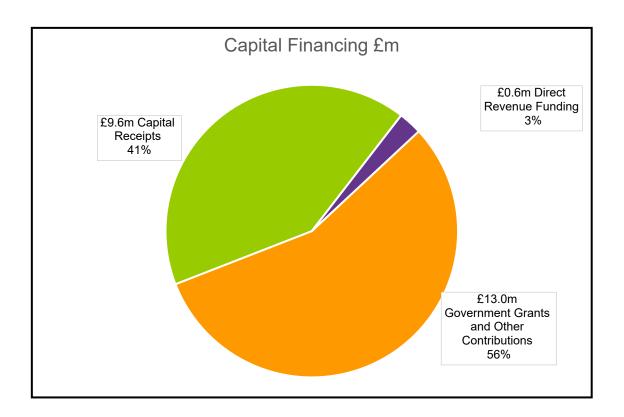
CAPITAL SPENDING

Capital expenditure relates to spending on fixed assets such as buildings and equipment where the benefits to the Authority last for more than one year. The Council spent £23.2m in 2019/20 as shown below.



^{*}This is revenue expenditure, which can be funded from capital resources under statutory requirements.

Capital spending was financed from a variety of resources as shown below.



Capital expenditure and the budget for the next four years, is shown by department in the following table. The budget is based upon the budget approved on 4 March 2020 plus slippage:

Department	Outturn 2019/20	Capital Budget (£000's)			
	£000s	2020/21	2021/22	2022/23	2023/24
Corporate Services	5,177	23,700	11,528	2,895	15,410
Community and Housing	879	1,709	1,680	1,429	425
Children, Schools and					
Families	8,584	4,489	6,630	1,900	1,900
Environment &					
Regeneration	8,521	14,654	12,832	8,343	7,029
Total	23,161	44,551	32,671	14,567	24,764

FINANCIAL HEALTH

The Balance Sheet gives a snapshot of the Council's financial position at the yearend (i.e. 31st March 2020). It shows what the Council owns (its assets) and what it owes (its liabilities) and the funds which support them.

As at 31 March 2020 the Authority completed another year without the need to make any new long term borrowing. Borrowing remained at £113.0m with £2m maturing in 2020/21.

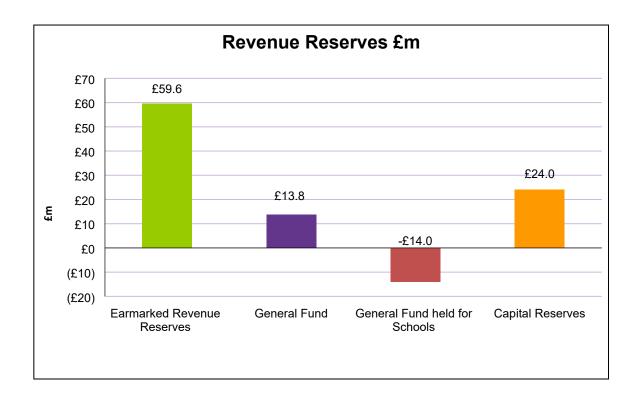
Summary Balance Sheet

Cummany Balanca Chaot	As at 31st March 2019	As at 31st March 2020
Summary Balance Sheet	£m	£m
Fixed and Other Long Term Assets	713	758
Current Assets including investments, cash and debtors	141	152
Current Liabilities including creditors and short term borrowing	-68	-72
Total Assets Less Current Liabilities	786	838
Long term borrowings	-113	-111
Other liabilities and provisions	-52	-50
Pension Fund Liability	-343	-279
Total Long Term Liabilities	-508	-440
Total Net Assets	278	398
Represented by:		
Reserves and balances which can be spent	-93	-93
Reserves and balances which cannot be spent	-185	-305
Total Net Worth	-278	-398

RESERVES AND FUND BALANCES

In total, the Council now has usable reserves and fund balances amounting to £93m, being £24m capital receipts and grants, and £69m fund balances and revenue reserves which are broken down below.

Breakdown of Fund Balances and Revenue Reserves



PENSION SCHEME

The pension scheme is financed by contributions from employees and the employer, together with income and proceeds from investments administered by the Council. The Council is required to report where the assets and liabilities stand on an IAS19 commitment basis. On this basis, the assets in the scheme fell by £27m during the year to £639m and the estimated pension liability reduced by £90m to £918m, leading to an £63m reduction in the pension deficit, which stands at a notional £279m. Although this is a significant notional liability, the basis on which the pension deficit is valued for funding purposes is determined by a separate triennial actuarial valuation. At the 2019 Triennial valuation there was a funding level of 103%.

CABINET REPORTING

The revenue outturn in the Statement of Accounts has been prepared in accordance with the CIPFA Code of Practice, which is based on IFRS accounting. A reconciliation of the Cabinet reporting, which is used for management purposes, to the CIPFA Code of Practice reporting is provided within the 2019/20 Statement of Accounts as disclosure note 1.

LONDON BOROUGH OF MERTON Summary Accounts 2019/20

Appendix 1

Disclaimer: - All of the figures in this summary have been compiled having due regard to proper accounting practice. In order to provide simplified and meaningful summary information, some figures have been combined.